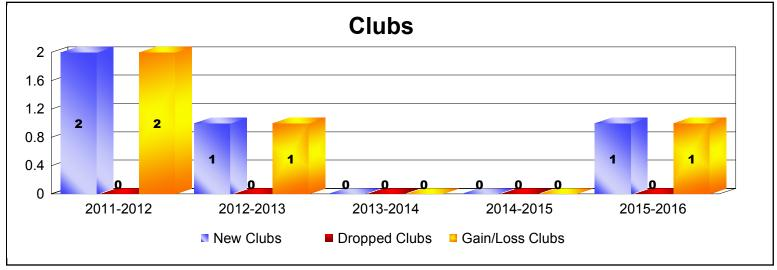
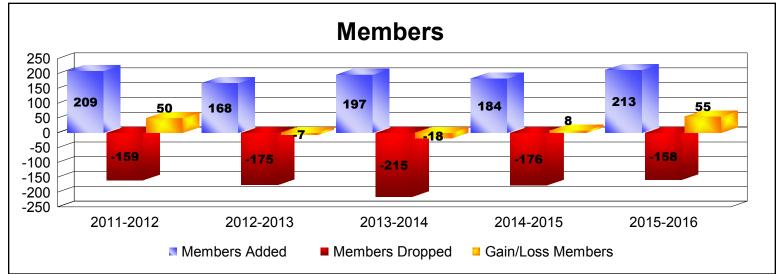
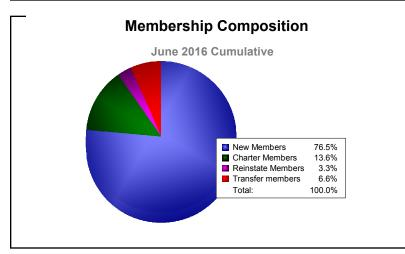
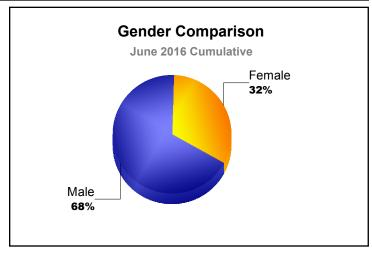
District 201V2 As of June 2016 Cumulative

| Year | New Clubs | Dropped Clubs | Gain/ Loss Clubs | New Members | Charter Members | Reinstate Members | Transfer Members | Total Member Added | Total Members Dropped | Gain/ Loss Members |
|-----------|--------------|------------------|------------------------|----------------|--------------------|----------------------|---------------------|--------------------------|-----------------------------|--------------------------|
| 2011-2012 | 2 | 0 | 2 | 146 | 44 | 2 | 17 | 209 | -159 | 50 |
| 2012-2013 | 1 | 0 | 1 | 120 | 30 | 2 | 16 | 168 | -175 | -7 |
| 2013-2014 | 0 | 0 | 0 | 156 | 5 | 12 | 24 | 197 | -215 | -18 |
| 2014-2015 | 0 | 0 | 0 | 157 | 3 | 3 | 21 | 184 | -176 | 8 |
| 2015-2016 | 1 | 0 | 1 | 163 | 29 | 7 | 14 | 213 | -158 | 55 |
| Average | 1 | 0 | 1 | 148 | 22 | 5 | 18 | 194 | -177 | 18 |









MBR0065 Page 1 of 1 9/15/2016 10:43:03AM